## **EPIC Tutorial Exercise 3: Exploring Multi-task Executives**

## David Kieras, Univ. of Michigan

## I. Single Tasks

A. We will Use a Subset of Wickens Task Conditions

# Fitting data is not the goal so much as learning how to explore the possibilities of massive parallelism possible in EPIC.

Makes it easy to explore a variety of concepts of executive control.

### Easy tracking only.

Five levels of stimulus separation: 3.2, 6.4, 12.8, 22.4, and 35.2 degrees.

### Device defaults to only 10 trials for testing and debugging purposes.

- Control/Run Controls/Device parameter string:
- number of trials
- stimulus separation (-1 for all)
- tracking difficulty: Easy, Diff, Both

## B. "WStarterRules.prs" Model for Wickens Task

### **Fully Sequential Specialized Dual-Task Executive**

Controls which tasks run by which Goal items are in memory. Controls tasks using particular task specifics.

#### **Tracking Task Rules**

Move the eye to the tracking target. Do a Ply movement to put the cursor on to the target.

#### **Choice Task Rules**

Move the eye to the choice stimulus. Select and perform the choice response.

## **Identify Objects Startup Rules.**

Tag the three permanent screen objects.

### You can alter the Executive process (see comments)

Run Tracking Task Alone - see also WTrackingOnly.prs Run Choice Task Alone - see also WChoiceOnly.prs Run both sequentially - as is.

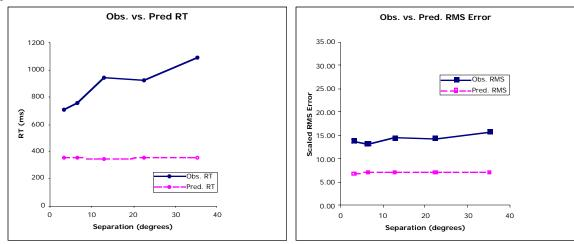
## C. Running the Single-Task Models

#### Modify the executive process to run each task alone.

See pre-modified rule sets, WChoiceOnly.prs, WTrackingOnly.prs

- Plot the results and compare to observed dual-task results.
- Use Excel spreadsheet "WickensTemplate.xls"

## My results:



Obviously no performance problems if only one task done at a time!

## II. Dual Tasks

## A. Run the Fully Sequential Specialized Executive

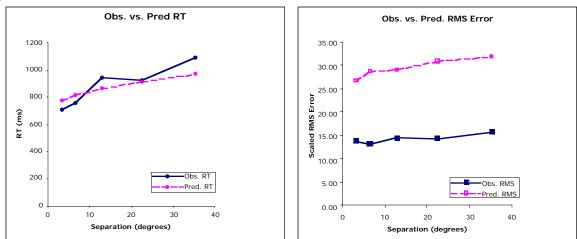
Rules in "WStarterRules.prs"

## Step through on single cycle to understand how it works.

Use Controls/Run Controls break facility to save trouble. Notice how each motor action must be complete before next step is done.

## Run for 100 trials and plot the results.

## My results:



Severe dual task deficit! Where is it coming from?

### **B.** Possible Ways to get Better Performance

#### **Basic problem: Tracking suspended during Choice Task execution.** Tracking task suffers considerably from even a short delay.

## Speed up the choice task rules by overlapping motor processing:

If choice task rules execute faster, tracking won't be as delayed. See optional exercise.

## **Optimized Specialized Executive:**

Executive could produce very fine-tuned interventions in the task rules.

- Modify task rules to produce more state information for executive.
- Modify task rules to await instructions from executive.

Disadvantage: Blurs distinction between task and executive rules.

### Single optimized rule set:

Rewrite task rules so that all one big rule set, in which perceptual and motor parallelism is fully exploited.

No overhead-producing hierarchical method structure.

No unnecessary waiting for anything.

Disadvantage: Difficult to write; seems to imply considerable practice.

#### Use Parallel General Executive to manage motor processors:

Allocate processors to tasks on request, instead of suspending whole task. Task rules must follow protocol, but otherwise remain simple and distinct.

#### C. Speeding up Sequential Model (Optional)

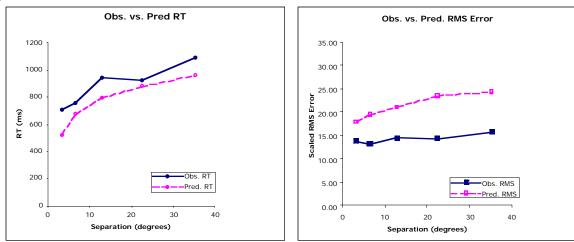
#### Motor processing can continue while cognitive processing goes on.

Often no need for next step to wait for motor activity to be complete. Can you eliminate some of the waits for Modality Free?

## Also, depending on separation, the Shape of the choice stimulus might be available prior to the eye movement to the choice stimulus.

Can you modify the rules to take advantage of this?

#### My results



RT performance is now too fast, actually, and tracking performance is quite a bit better, though still worse than observed.

## D. Try the Parallel General Executive

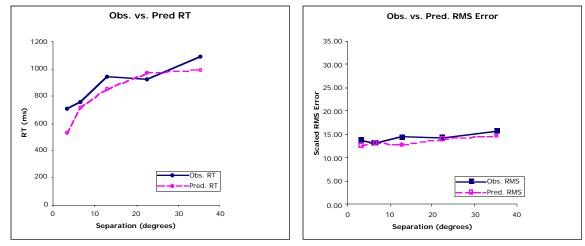
## Use "WStarterRules.prs" and "ParGenExStarter.prs" for rules:

Use Startup and General Executive rules from ParGenExStarter.

Paste in and modify separate task rules from WStarterRules:

• Add Request/Has/Release items to interact with general executive. Debug and explore with single-cycle running, then with a few trials. Then do full data collection run and plot results.

## My results:



Both RT and Tracking Error are in the right ballpark. Tracking task was able to make some additional tracking motions!

- III. Discussion
  - A. What results did you obtain?
  - **B. Modeling problems?**
  - C. General comments?