

(How *Not* To Do) Global Optimizations

One-Slide Summary

- A global optimization changes an entire method (consisting of multiple basic blocks).
- We must be conservative and only apply global optimizations when they preserve the original semantics.
- We use global flow analyses to determine if it is OK to apply an optimization.
- Flow analyses are built out of simple transfer functions and can work forwards or backwards.

Lecture Outline

Global flow analysis


 Global constant propagation

Liveness analysis



INCREDIBLE... NO NEWS

All around the world nothing happened



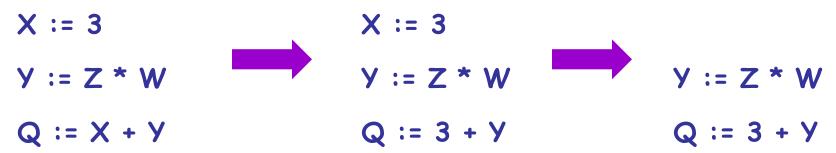
Today like yesterday

NO NEWS	Nothing to tell	NO IMAGE	Nothing to nothing
Boston.com		BETTER TOMORROW	

Local Optimization

Recall the simple basic-block optimizations

- Constant propagation
- Dead code elimination





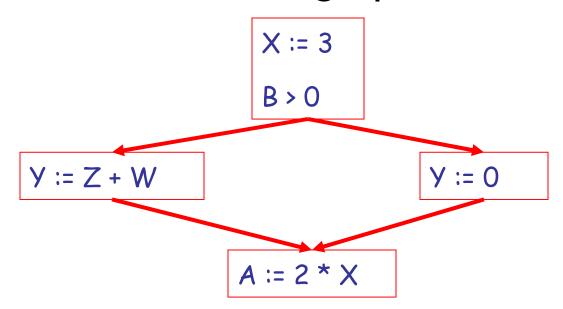






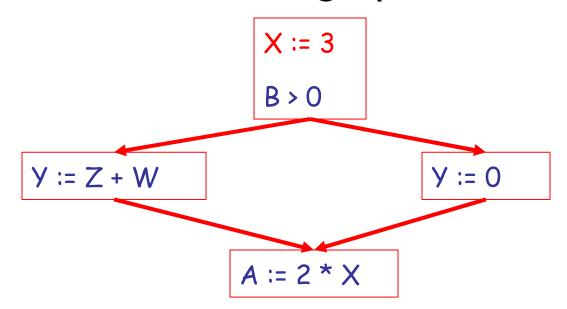
Global Optimization

These optimizations can be extended to an entire control-flow graph



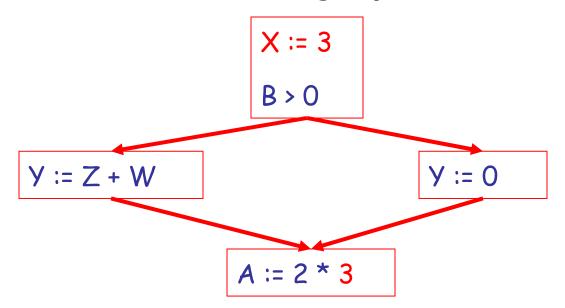
Global Optimization

These optimizations can be extended to an entire control-flow graph



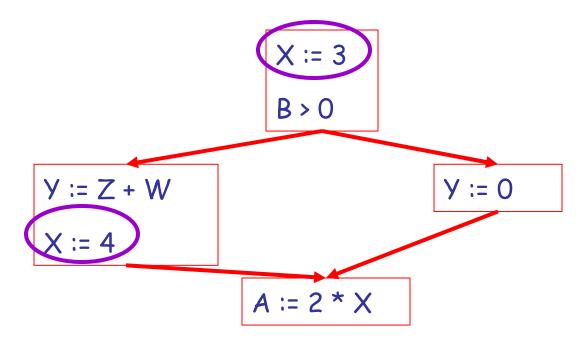
Global Optimization

These optimizations can be extended to an entire control-flow graph



Correctness


- How do we know it is OK to globally propagate constants?
- There are situations where it is incorrect:

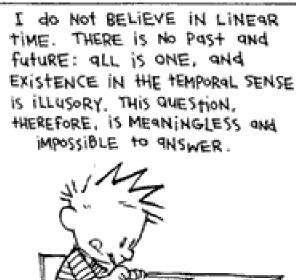



Correctness (Cont.)

To replace a use of x by a constant k we must know this correctness condition:

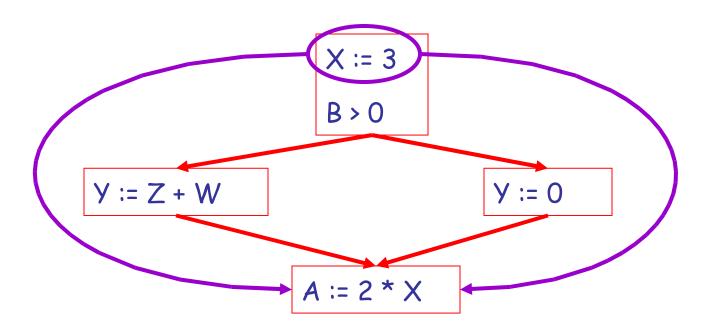
On every path to the use of x, the last assignment to x is x := k **



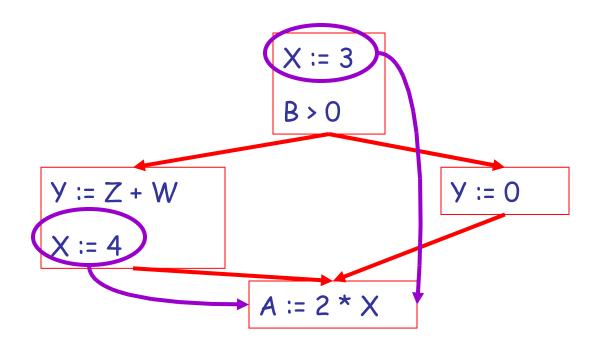




Example 1 Revisited



Example 2 Revisited



Discussion

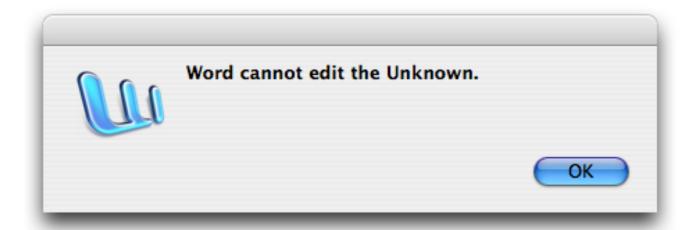
 The correctness condition is not trivial to check

- "All paths" includes paths around loops and through branches of conditionals
- Checking the condition requires global analysis
 - Global = an analysis of the entire control-flow graph for one method body

Global Analysis

Global optimization tasks share several traits:

- The optimization depends on knowing a property
 P at a particular point in program execution
- Proving P at any point requires knowledge of the entire method body
- Property P is typically undecidable!



Undecidability of Program Properties

- Rice's Theorem: Most interesting dynamic properties of a program are undecidable:
 - Does the program halt on all (some) inputs?
 - This is called the halting problem
 - Is the result of a function F always positive?
 - Assume we can answer this question precisely
 - Take function H and find out if it halts by testing function F(x) = { H(x); return 1; } whether it has positive result
 - Contradition!
- Syntactic properties are decidable!
 - e.g., How many occurrences of "x" are there?
- Programs without looping are also decidable!


Conservative Program Analyses

- So, we cannot tell for sure that "x" is always 3
 - Then, how can we apply constant propagation?
- It is OK to be conservative.



Conservative Program Analyses

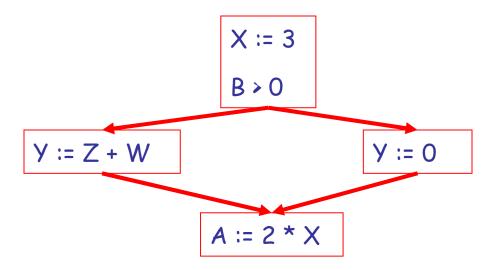
- So, we cannot tell for sure that "x" is always 3
 - Then, how can we apply constant propagation?
- It is OK to be conservative. If the optimization requires P to be true, then want to know either
 - P is definitely true
 - Don't know if P is true
- Let's call this truthiness



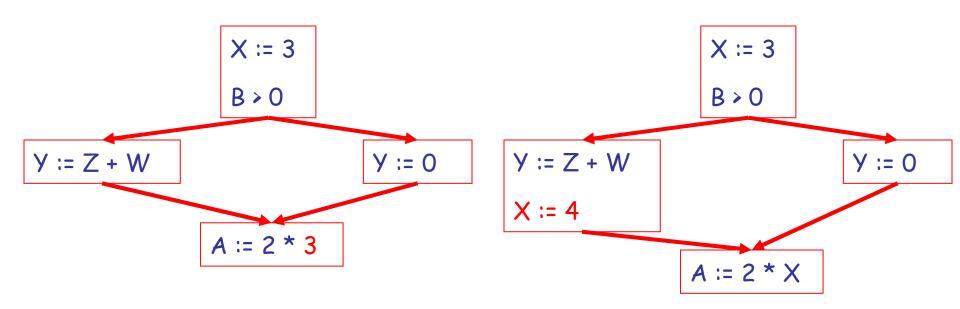
Conservative Program Analyses

- So, we cannot tell for sure that "x" is always 3
 - Then, how can we apply constant propagation?
- It is OK to be conservative. If the optimization requires P to be true, then want to know either
 - P is definitely true
 - Don't know if P is true
- It is always correct to say "don't know"
 - We try to say don't know as rarely as possible
- All program analyses are conservative

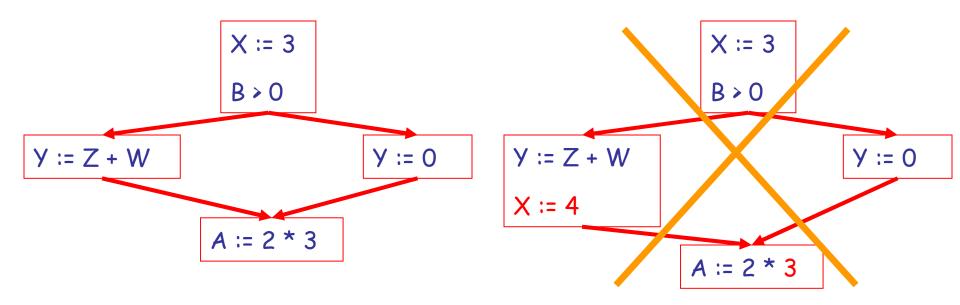
Global Optimization: Review



Global Optimization: Review



Global Optimization: Review




 To replace a use of x by a constant k we must know that:

On every path to the use of x, the last assignment to x is x := k

Review

- The correctness condition is hard to check
- Checking it requires global analysis
 - An analysis of the entire control-flow graph for one method body
- We said that was impossible, right?




Global Analysis

 Global dataflow analysis is a standard technique for solving problems with these characteristics

 Global constant propagation is one example of an optimization that requires global dataflow analysis

Global Constant Propagation

- Global constant propagation can be performed at any point where ** holds
- Consider the case of computing ** for a single variable X at all program points
- Valid points cannot hide!
- We will find you!
 - (sometimes)



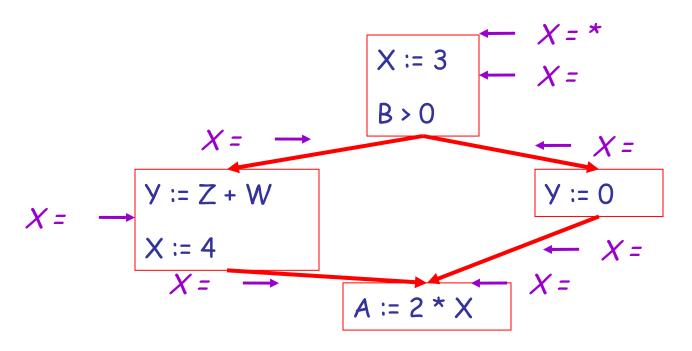
Global Constant Propagation (Cont.)

 To make the problem precise, we associate one of the following values with X at every program point

value	interpretation
#	This statement is not reachable
С	X = constant c
*	Don't know if X is a constant

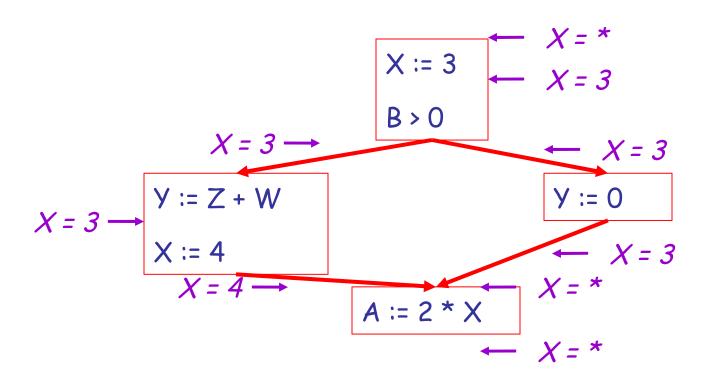
Example

Get out a piece of paper. Let's fill in these blanks now.



Recall: # = not reachable, c = constant, * = don't know.

Example Answers



Using the Information

- Given global constant information, it is easy to perform the optimization
 - Simply inspect the x = ? associated with a statement using x
 - If x is constant at that point replace that use of x by the constant

But how do we compute the properties x = ?

The Idea

The analysis of a complicated program can be expressed as a combination of simple rules relating the change in information between adjacent statements









Explanation

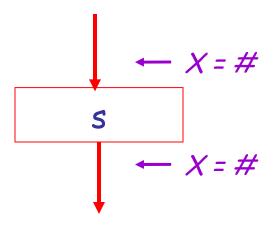
 The idea is to "push" or "transfer" information from one statement to the next

 For each statement s, we compute information about the value of x immediately before and after s

$$C_{in}(x,s)$$
 = value of x before s
 $C_{out}(x,s)$ = value of x after s

Transfer Functions

 Define a transfer function that transfers information from one statement to another



$$C_{out}(x, s) = \# \text{ if } C_{in}(x, s) = \#$$

Recall: # = "unreachable code"

$$X := c$$

$$X := c$$

$$X := c$$

$$C_{out}(x, x := c) = c$$
 if c is a constant

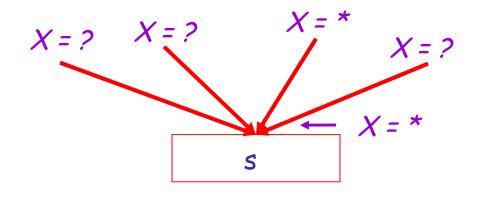
$$C_{out}(x, x := f(...)) = *$$

This is a conservative approximation! It might be possible to figure out that f(...) always returns 5, but we won't even try!

$$C_{out}(x, y := ...) = C_{in}(x, y := ...)$$
 if $x \neq y$

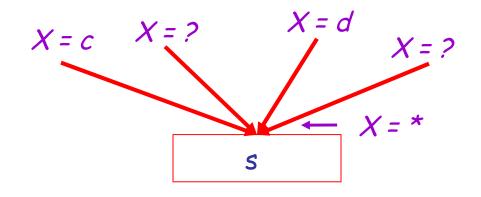
The Other Half

- Rules 1-4 relate the *in* of a statement to the *out* of the same statement
 - they propagate information across statements
- Now we need rules relating the out of one statement to the in of the successor statement
 - to propagate information forward across CFG edges
- In the following rules, let statement s have immediate predecessor statements p₁,...,p_n



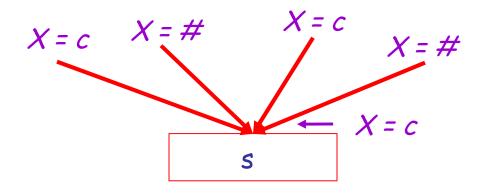
if $C_{out}(x, p_i) = *$ for some i, then $C_{in}(x, s) = *$

Rule 6



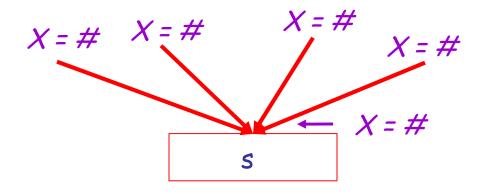
if
$$C_{out}(x, p_i) = c$$
 and $C_{out}(x, p_j) = d$ and $d \neq c$
then $C_{in}(x, s) = *$

Rule 7



if
$$C_{out}(x, p_i) = c$$
 or # for all i,
then $C_{in}(x, s) = c$

Rule 8



if
$$C_{out}(x, p_i) = \#$$
 for all i,
then $C_{in}(x, s) = \#$

An Algorithm

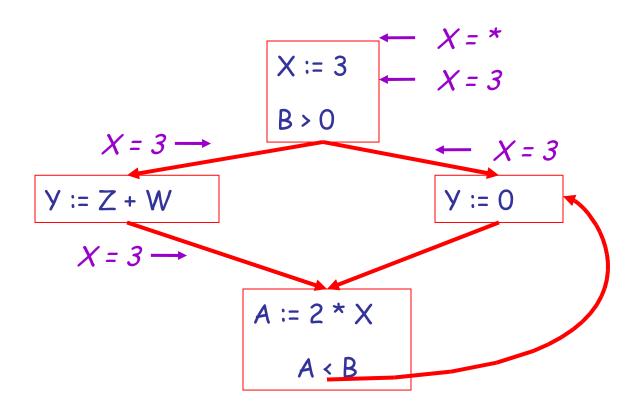
For every entry s to the program, set
 C_{in}(x, s) = *

• Set $C_{in}(x, s) = C_{out}(x, s) = \#$ everywhere else

Repeat until all points satisfy 1-8:
 Pick s not satisfying 1-8 and update using the appropriate rule

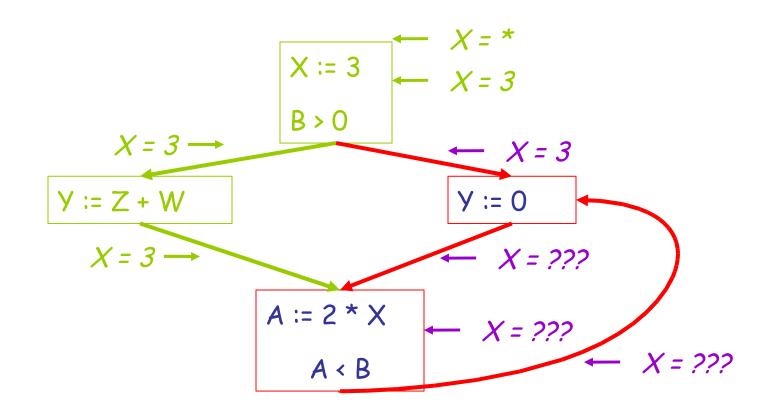
The Value

To understand why we need #, look at a loop



The Value

To understand why we need #, look at a loop



The Value # (Cont.)

 Because of cycles, all points must have values at all times during the analysis

 Intuitively, assigning some initial value allows the analysis to break cycles

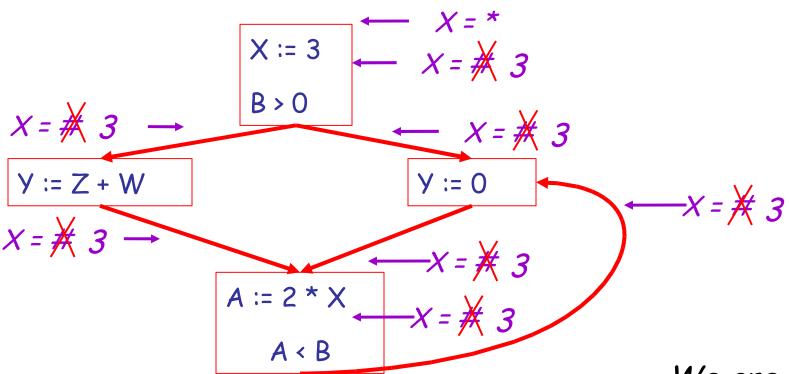
• The initial value # means "so far as we know, control never reaches this point"



Sometimes all paths lead to the same place.

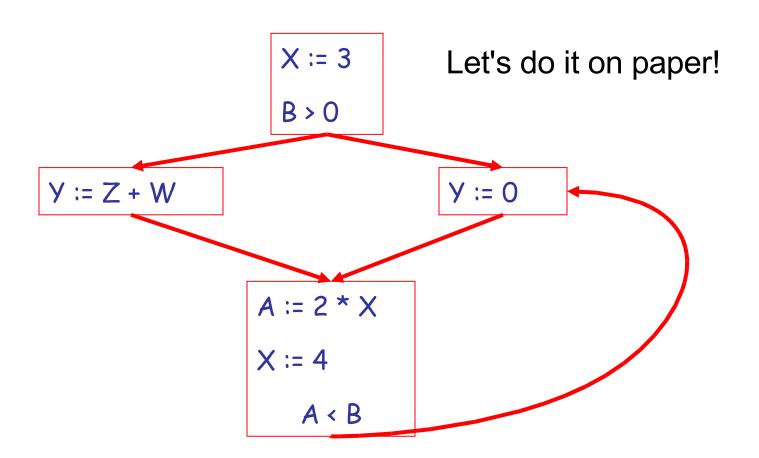
Thus you need #.

Example

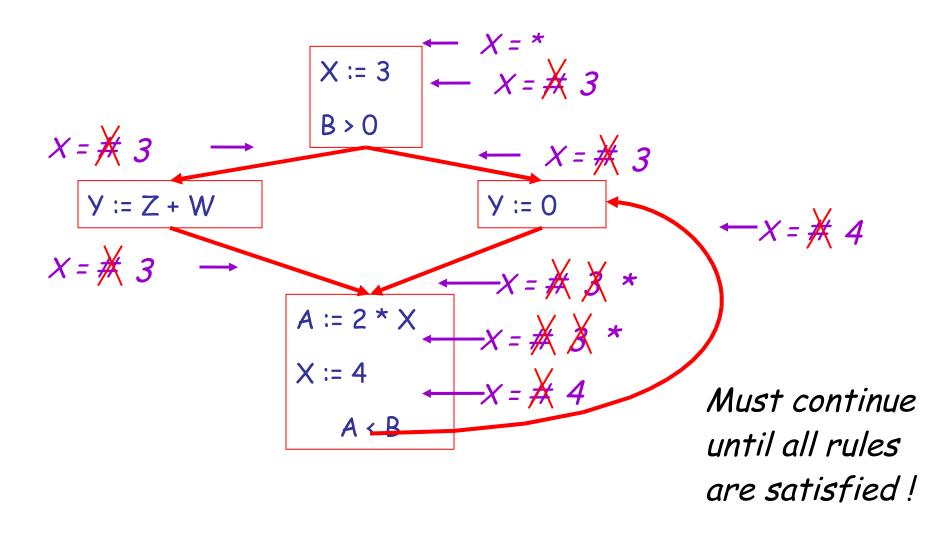


We are done when all rules are satisfied!

Another Example



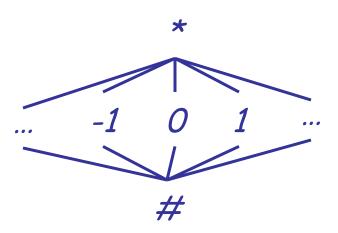
Another Example: Answer



Orderings

 We can simplify the presentation of the analysis by ordering the values

Drawing a picture with "lower" values drawn lower, we get



Orderings (Cont.)

- * is the greatest value, # is the least
 - All constants are in between and incomparable

Let *lub* be the least-upper bound in this ordering

• Rules 5-8 can be written using lub:

```
C_{in}(x, s) = lub \{ C_{out}(x, p) \mid p \text{ is a predecessor of } s \}
```

Termination

 Simply saying "repeat until nothing changes" doesn't guarantee that eventually nothing changes

- The use of lub explains why the algorithm terminates
 - Values start as # and only *increase*
 - # can change to a constant, and a constant to *
 - Thus, C_(x, s) can change at most twice

Number Crunching

The algorithm is polynomial in program size:

Number of steps =

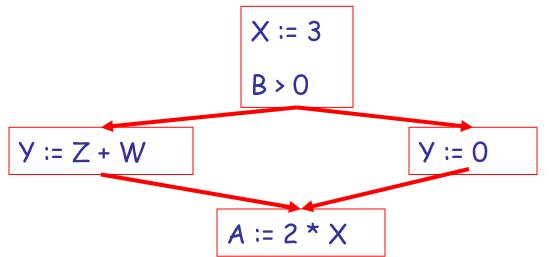
Number of C_(....) values changed * 2 =

(Number of program statements)² * 2



Liveness Analysis

Once constants have been globally propagated, we would like to eliminate dead code



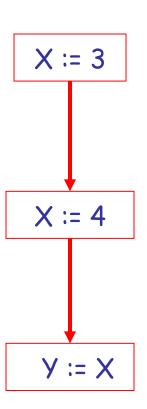
After constant propagation, X := 3 is dead (assuming this is the entire CFG)

Live and Dead

 The first value of x is dead (never used)

 The second value of x is live (may be used)

Liveness is an important concept



Liveness


A variable x is live at statement s if

- There exists a statement s' that uses x

- There is a path from s to s'
- That path has no intervening assignment to x

Global Dead Code Elimination

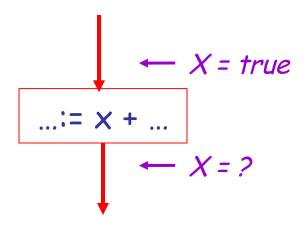
- A statement x := ... is dead code if x is dead after the assignment
- Dead code can be deleted from the program
- But we need liveness information first . . .



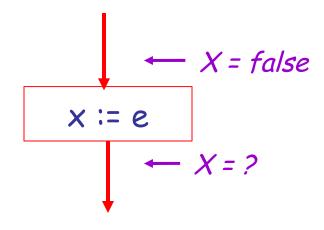
Computing Liveness

 We can express liveness in terms of information transferred between adjacent statements, just as in constant propagation

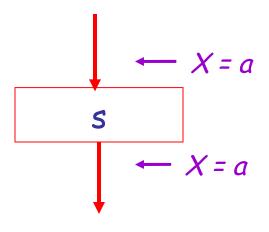
 Liveness is simpler than constant propagation, since it is a boolean property (true or false)



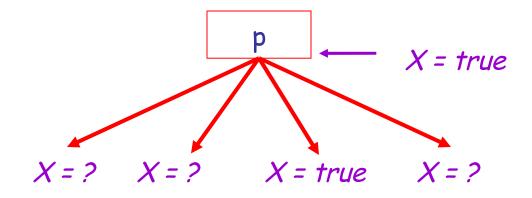
 $L_{in}(x, s) = true$ if s refers to x on the rhs



 $L_{in}(x, x := e) = false$ if e does not refer to x



 $L_{in}(x, s) = L_{out}(x, s)$ if s does not refer to x



$$L_{out}(x, p) = \bigvee \{ L_{in}(x, s) \mid s \text{ a successor of } p \}$$

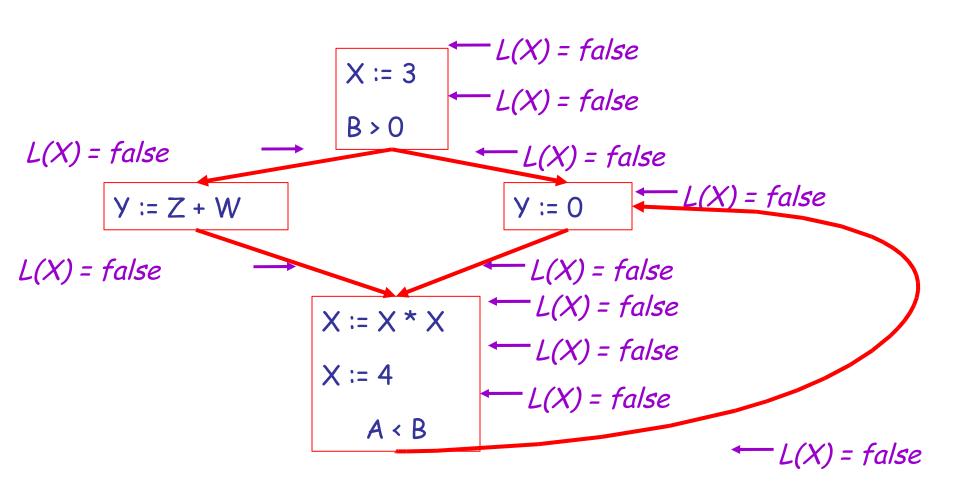
Algorithm

Let all L_(...) = false initially

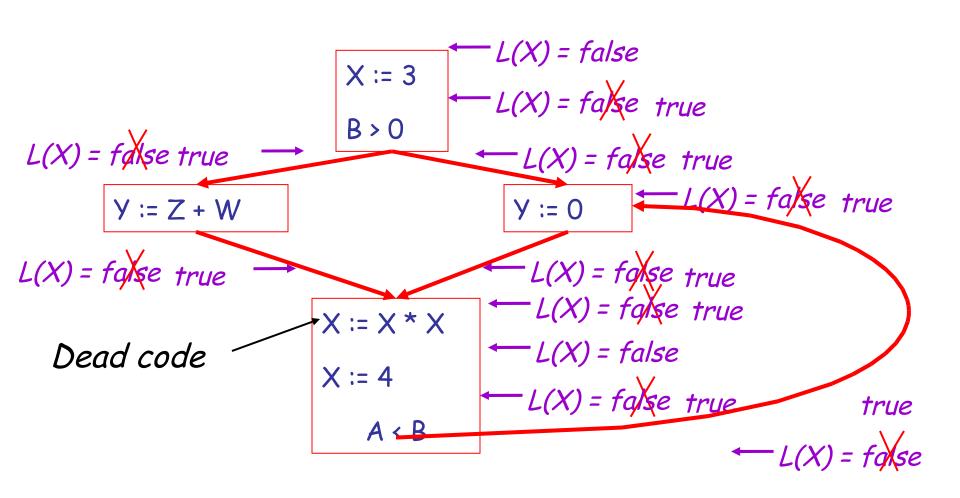
 Repeat process until all statements s satisfy rules 1-4:

Pick s where one of 1-4 does not hold and update using the appropriate rule

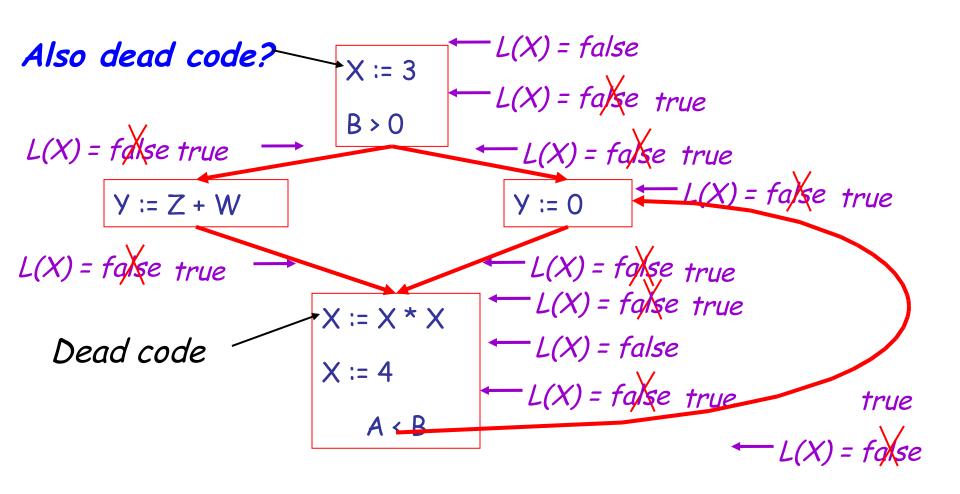
Liveness Example



Liveness Example Answers



Liveness Example Answers



Termination

 A value can change from false to true, but not the other way around

 Each value can change only once, so termination is guaranteed

 Once the analysis is computed, it is simple to eliminate dead code

Forward vs. Backward Analysis

We've seen two kinds of analysis:

Constant propagation is a forwards analysis: information is pushed from inputs to outputs

Liveness is a backwards analysis: information is pushed from outputs back towards inputs

Analysis Analysis

There are many other global flow analyses

Most can be classified as either forward or backward

 Most also follow the methodology of local rules relating information between adjacent program points

Homework

- WA6 Due next
- Read chapter 7.7
 - Optional David Bacon article
- Midterm 2 Tue Nov 24